


Progressing Approval & Development of Cliff Head CCS Project

Northern Perth Basin, WA 22 February 2023

PILOT ENERGY LIMITED ASX:PGY



Compliance Statements



Disclaimer

This investor presentation has been prepared by Pilot Energy Limited ABN 86 115 229 984 (Pilot or the Company).

Any material used in this presentation is only an overview and summary of certain data selected by the management of Pilot. The presentation does not purport to contain all the information that a prospective investor may require in evaluating a possible investment in Pilot nor does it contain all the information which would be required in a disclosure document prepared in accordance with the requirements of the Corporations Act and should not be used in isolation as a basis to invest in Pilot. Recipients of this presentation must make their own independent investigations, consideration and evaluation of Pilot. Pilot recommends that potential investors consult their professional advisor/s as an investment in Pilot is considered to be speculative in nature.

This presentation contains "forward looking statements" concerning the financial condition, results of operations and business of Pilot. All statements other than statements of fact or aspirational statements, are or may be deemed to be "forward looking statements". Often, but not always, forward looking statements can generally be identified by the use of forward looking words such as "may", "will", "expect", "intend", "plan", "estimate", "anticipate", "continue", "outlook", and "guidance", or other similar words & may include, without limitation, statements regarding plans, strategies and objectives of management, future or anticipated production or construction commencement dates and expected costs, resources or reserves, exploration results or production outputs.

Assumptions and Forward Looking Statements

Forward looking statements are statements of future expectations that are based on management's current expectations and assumptions, known and unknown risks and uncertainties that could cause the actual results, performance or events to differ materially from those expressed or implied in these statements. These risks include, but are not limited to price fluctuations, actual demand, currency fluctuations, drilling and production results, commercialisation reserve estimates, loss of market, industry competition, environmental risks, physical risks, legislative, fiscal and regulatory developments, economic and financial market conditions in various countries and regions, political risks, project delay or advancement, approvals and cost estimates.

Statements in this presentation are made only as of the date of this presentation unless otherwise stated & the information in this presentation remains subject to change without notice. Reliance should not be placed on information or opinions contained in this presentation. To the maximum extent permitted by law, Pilot disclaims any responsibility to inform any recipient of this presentation on any matter that subsequently comes to its notice which may affect any of the information contained in this document and presentation and undertakes no obligation to provide any additional or updated information whether as a result of new information, future events or results or otherwise.

No representation or warranty, express or implied, is made as to the fairness, accuracy, completeness or correctness of the information, opinions or conclusions contained in or derived from this presentation or any omission from this presentation or of any other written or oral information or opinions provided now or in the future to any person. To the maximum extent permitted by law, neither Pilot nor, any affiliates, related bodies corporate and their respective officers, directors, employees, advisors and agents (Relevant Parties), nor any other person, accepts any liability as to or in relation to the accuracy or completeness of the information, statements, opinions or matters (express or implied) arising out of, contained in or derived from this presentation or any omission from this presentation or of any other written or oral information or opinions provided now or in the future to any person

Competent Persons Statement

This announcement contains information on conventional petroleum resources which is based on and fairly represents information and supporting documentation reviewed by Dr Xingiin Wang, a Petroleum Engineer with over 30 years' experience and a Master in Petroleum Engineering from the University of New South Wales and a PhD in applied Geology from the University of New South Wales. Dr Wang is an active member of the SPE and PESA and is qualified in accordance with ASX listing rule 5.1. He is a former Director of Pilot Energy Ltd and has consented to the inclusion of this information in the form and context to which it appears.


Authorisation

This presentation has been authorized by the Chairman and Managing Director on behalf of the Board of Directors of Pilot Energy Limited

Mid West WSP Feasibility Study Reporting Conditions

Pilot has agreed the following conditions with the ASX in relation to the Mid West WSP feasibility study:

- 1. The Company must continue to spend funds on its existing and proposed oil and gas projects.
- 2. The Company must disclose in each quarterly activities report until September 2022, the proportion of expenditure incurred in relation to exploration and evaluation on the oil and gas projects and the Mid West Wind and Solar Project.
- 3. The Company must disclose as separate line items in each quarterly activities report until September 2022, expenditure incurred in relation to exploration and evaluation on the oil and gas projects and the Mid West Wind and Solar Project.
- 4. Proceeding beyond the feasibility study stage of the Project (or incurring expenditure in excess of the budgeted feasibility expenditure in relation to the Project) constitutes a change in the nature and scale of the Company's activities in terms of Listing Rule 11.1 and as such the Company will be required to comply with all of the requirements of Chapters 1 and 2 of the Listing Rules before it proceeds beyond the feasibility study or incurs expenditures in excess of the budgeted feasibility expenditure on the Project.

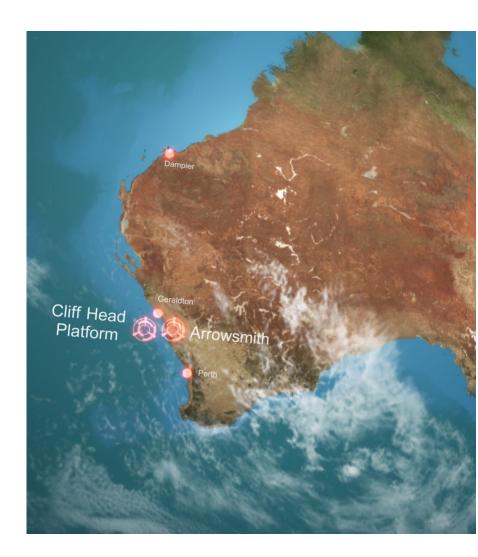


Cliff Head CCS - Project Overview



Key enabler of low cost clean hydrogen and ammonia production for the Mid West Clean Energy Project

- Cliff Head CCS Project is an integral part of the Mid West Clean Energy Project
- Brownfield re-development utilizing existing Cliff Head Oil Field onshore/offshore facilities
- Ready end-of-life offshore reservoir in WA Mid West with Commonwealth with clear regulatory pathway to CCS
- Minimal risk and capex requirements due to straight-forward adaptive re-use of existing plant, pipelines, wells, platform and reservoir
- Project to include onshore CO2 capture/aggregation and offshore CO2 injection facilities
- Proximity to ready accessible market with up to ~1.0 million tpa of easy-to-capture CO2
 emissions sources
- Aims to provide over 1.0 million tpa of permanent CO2 storage continuing through 2050
- Focused on delivering an initial project LCoS of less than A\$20/tonne of CO2
- Foundation for future development of clean hydrogen and ammonia production
- Targeting first CO2 injection by 2026



Cliff Head CCS Project - the journey so far.

Established but historically untested Commonwealth regulatory pathway

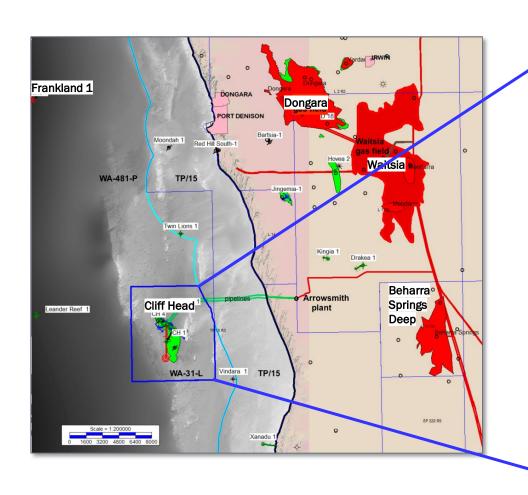
- Legislation OPGGSA providing for CCS in Commonwealth Waters has been in place since 2006
- Applicable regulations have also been in place since 2011 and application guidelines since 2019
- An application for an Identified Storage Formation (ISFm) over the Cliff Head Field submitted late 2022
- This is the first ever application seeking approval of a declaration of an ISFm under OPGGSA (2006)
- Additional information may be required by NOPTA during assessment
- Subject to ISFm being approved, Pilot will proceed with lodging application for a GHG Injection License
- Engagement with DCCEEW for environmental approval process commenced
- Pilot aiming to commence CCS operations by 2026

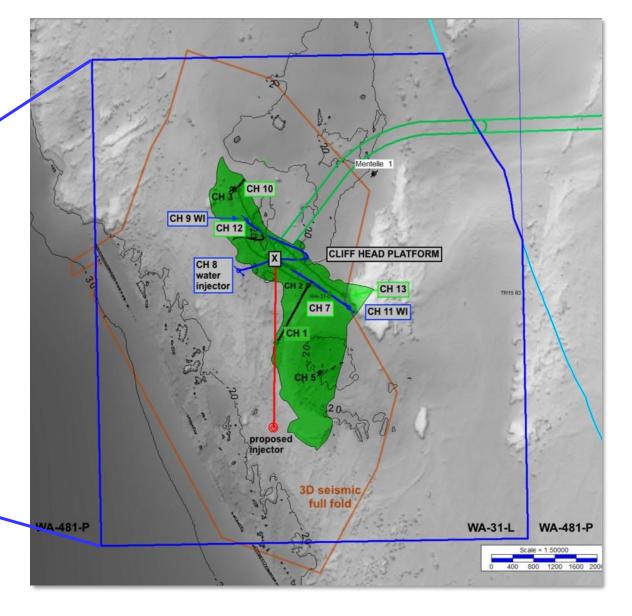


Location of Cliff Head Oil Field, WA-31-L, Western Australia



Situated in Federal Waters, Offshore North Perth Basin

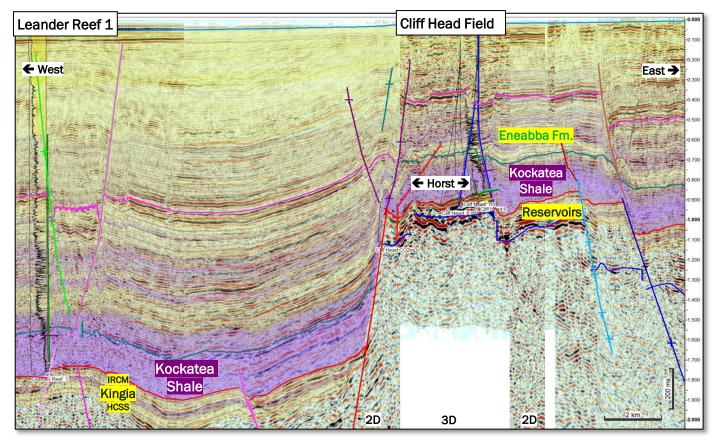


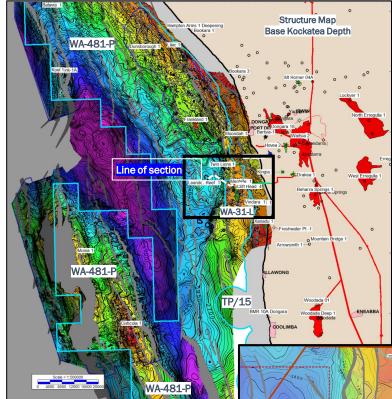


Regional Geology of the Storage System

Pilot Energy

The Cliff Head Field is located on a large structural horst





Line of section

← Horst →

WA-31-

- Regional seal is the thick & "highly plastic" Kockatea Shale (~500m thick)
- Reservoir units are Irwin River Coal Measures (IRCM), Kingia Sst & High Cliff Sst (HCSS)
- Faults and stress regime are considerations
- Existing infrastructure and comprehensive technical database

Seismic data

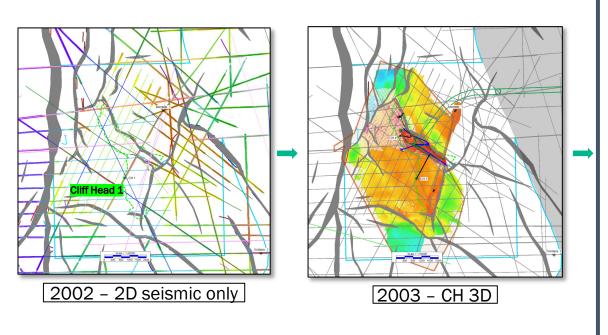


Extensive 2D and 3D data sets

Seismic acquisition

Oil phase

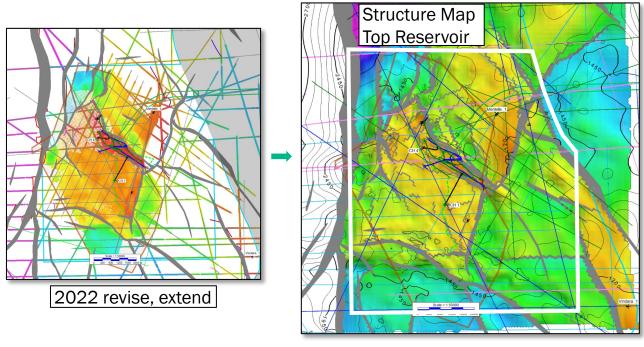
- 2D seismic, 1982, 1999, 2002 Cliff Head discovery
- 3D seismic, 2003 post discovery
- Tied to exploration and appraisal wells –
- Seismic interpretation inward looking



Seismic re-interpretation

CCS application

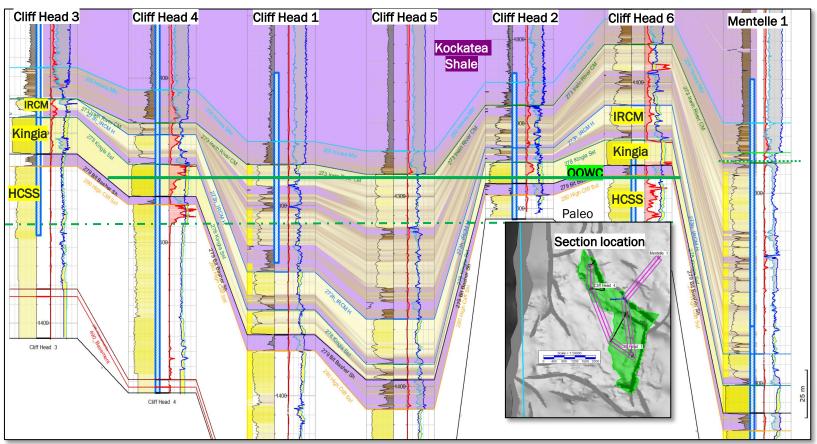
- 2022 revise and extend mapping to the full license area to support GHG capture model
- Outward looking, regional



Well and production data

Pilot Energy

Extensive and long-term production and injection history



Timeline of drilling

- Cliff Head 1 discovery 2002
- Appraisal 2, 3, 4 (2003) and Appraisal 5, 6 (2005)
- Development 7, 8, 9, 10, 11, 12, 13 (2006)
- Offset exploration; Mentelle 1, Twin Lions 1, Vindara 1

Comprehensive suite

- LWD and Wireline logs
- Core and plugs
- · Leak-off, caliper, FMI



Production & Injection history

- Volume and pressure
- Re-injection volume & pressure

Injection history with no evidence of leakage,
fault reactivation or induced seismicity
substantially de-risks Cliff Head CCS Project

⁸ Global CCS Institute Australia & SE Asia Members Forum - Darwin NT - 22-23 February 2023

Declaration of Storage Formation

Detailed Regulations - OPGGS Act Regulations Schedule 1

Suitability Determinant	Element	Assessment Program	
Overarching	CO2 source, compositions, injector locations, rates, volumes and durations	Injection rates, location agreed	
Geology of the Storage Formation	Exploration and production history, seals, reservoirs, faults, wells (integrity), reactivity, stress regime, rock strength, fault seal integrity, seismicity	New static model constructed; full geomechanical assessment of rocks and faults completed; charge history of field assessed	
Plume Migration & Predictions	CO2 injection and migration modelling	Development plan produced and plume migration model	
Engineering Enhancements	What if any engineering enhancements are intended	Completed as part of plume modelling, construction of site plan	
Spatial Extent of the Storage Formation	Extent of the plume from the start of injection to plume stabilisation Plume modelling to establish plume remain within the ISFm with stabilization achieved after approximately 100 years.		





Offshore Petroleum and Greenhouse Gas **Storage (Greenhouse Gas Injection and Storage) Regulations 2011**

Select Legislative Instrument No. 107, 2011

made under the

Offshore Petroleum and Greenhouse Gas Storage Act 2006

Compilation No. 1

Compilation date: 1 October 2020

Includes amendments up to: F2020L01186

Registered: 26 October 2020

Schedule 1—Information in application for declaration of a part of a storage formation as identified greenhouse gas storage formation

Part 1-Information about the storage formation

Part 2—Information about plume migration

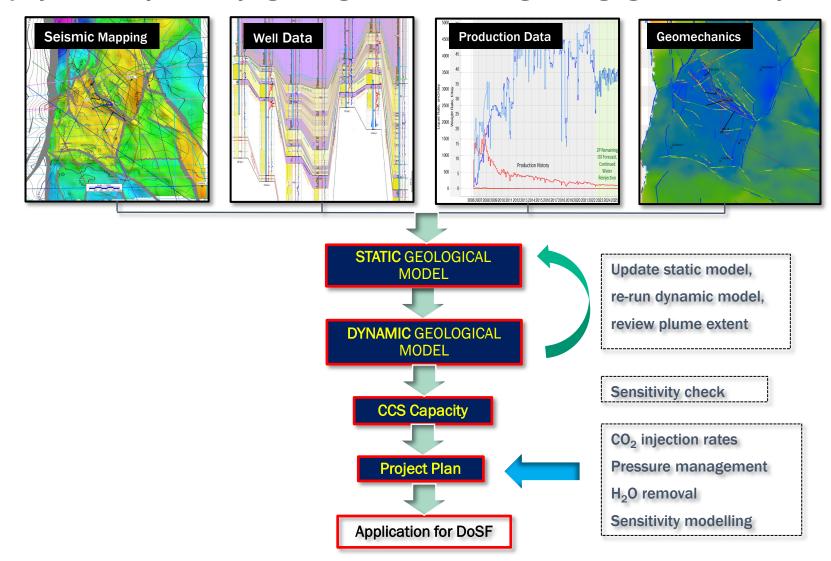
Part 3-Information about engineering enhancements

Part 4-Information about estimated spatial extent of the storage formation

CCS Approval Journey



Focussing in on project viability driven by rigorous geoscience and engineering against suitability



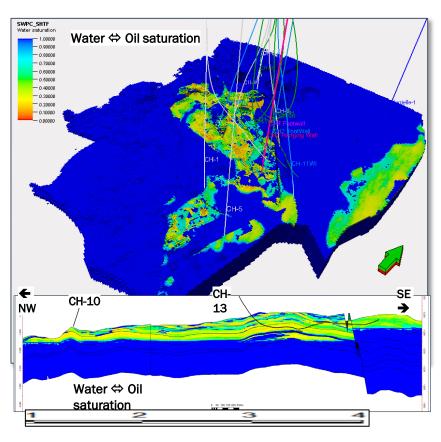
Static and dynamic modelling - production then storage



Historical black oil reservoir model used for initial project screening

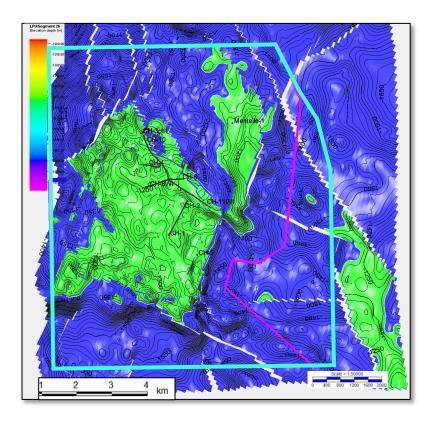
Black Oil model - Production phase

- Geology + Geophysics + Engineering → Static model
- Production history matching → Dynamic model
- Revised and updated through to 2020



Revised Static and Dynamic model - CO₂ injection phase

- · Revised and extended to license boundary and natural constraints;
 - Saddle / spill to north, and Geraldton fault to west
 - Identify storage areas (attics) within WA-31-L

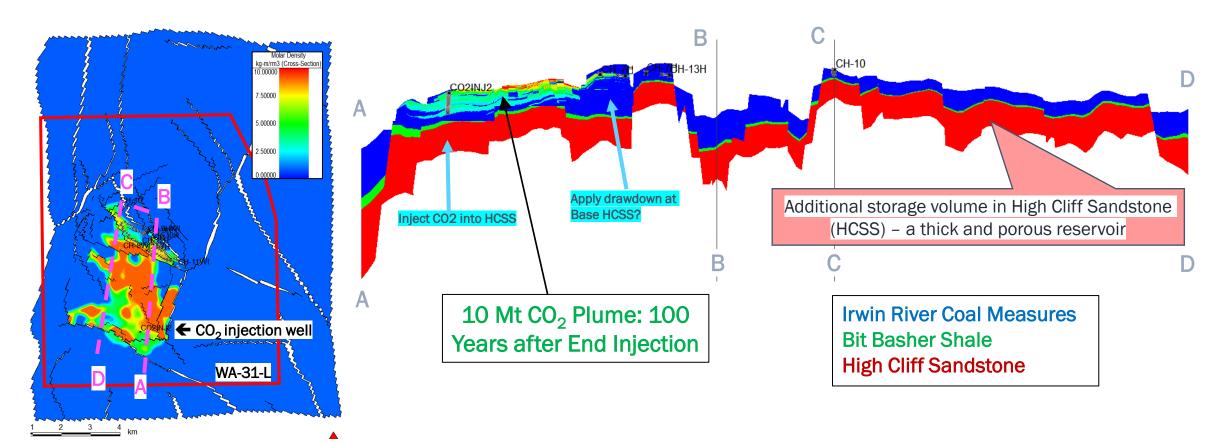


Dynamic modeling – create and test injection scenarios



New build fit-for-purpose CCS static and dynamic reservoir modelling

- Injection into IRCM oil reservoir on flank, water withdrawal at crest
- The plume travels from the southerly injection site, moving through the upper IRCM due to buoyancy
- Some migration into the underlying HCSS via fault juxtaposition
- Pressure management is required





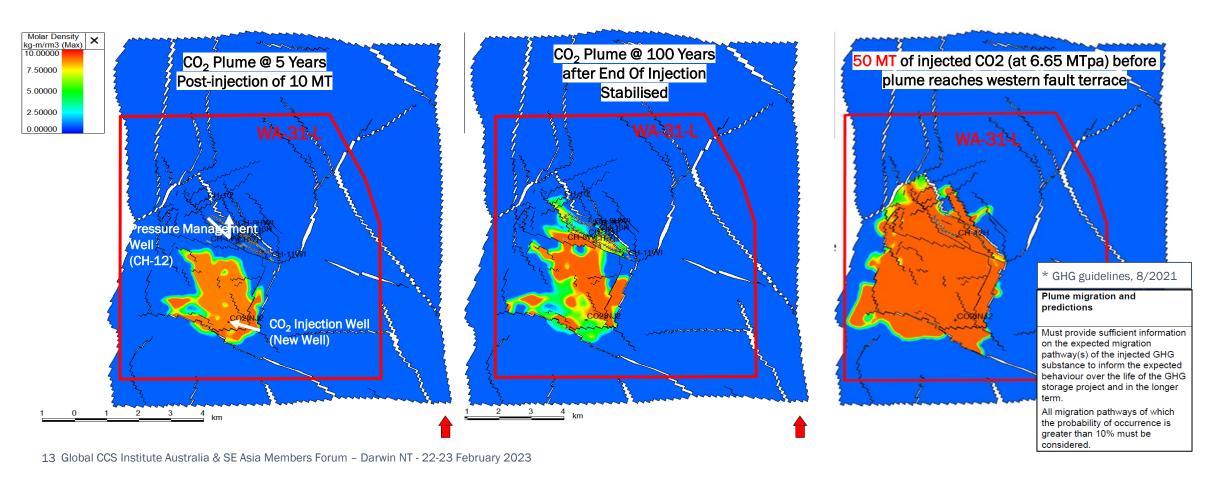
Dynamic modeling – plume extent and containment



Fundamentally determination of storage formation suitability focuses on potential "end" of project

Objectives set by OPGGSA

- · Extent at end of injection
- Stabilised extent 100 years post injection, within license area
- Less than 10% chance of contact with potential leak point*



Risk Assessment – is it safe?



Containment Objectives

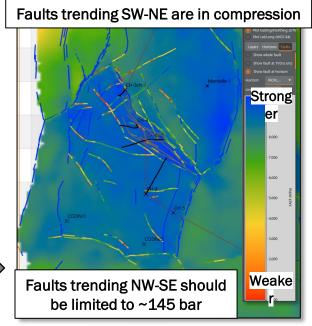
- Top Seal
 - Effectiveness and within failure limit
- Fault considerations;
 - What if/when the plume reaches the faults?
 - Pressure at which reactivation might occur?


Geomechanical model

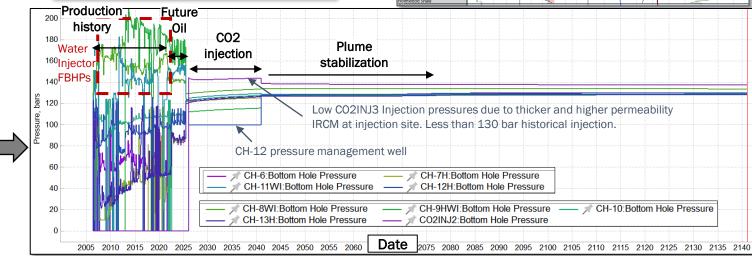
- To determine failure limits / orientation of faults & top seal
- Profile and map views

Engineering model and verification

- Injection of CO2 into voidage created by water withdrawal (pressure management wells)
- Historical injection pressure data is invaluable to groundtruth the prediction







DoSF application checklist



Robust technical assessment & very conservative storage case complies with OPGGSA Regulations Schedule 1

Suitability Determinant	Element	Assessment Program	Status
Overarching	CO2 source, compositions, injector locations, rates, volumes and durations	Injection rates, location agreed	Assessed, modelled, demonstrated
Geology of the Storage Formation	Exploration and production history, seals, reservoirs, faults, wells (integrity), reactivity, stress regime, rock strength, fault seal integrity, seismicity	New static model constructed; full geomechanical assessment of rocks and faults completed; charge history of field assessed	Assessed, modelled, demonstrated
Plume Migration & Predictions	CO2 injection and migration modelling	Development plan produced and plume migration modelled; one injector and one pressure management well; injection of 665 Kt/annum for 15 years; a total of 10 Mt of CO2 can be injected safely with complete containment	Assessed, modelled, demonstrated; simulated plume will remain within WA-31-L and will remain well within the approximate limits of the Cliff Head Field horst
Engineering Enhancements	Engineering enhancements restricted to pressure management at CH-12	Completed as part of plume modelling, construction of site plan	Assessed, modelled, demonstrated
Spatial Extent of the Storage Formation	Extent of the plume from the start of injection to plume stabilisation	Completed as part of plume modelling; plume will remain within the ISFm with stabilization achieved after approximately 100 years	Assessed, modelled, demonstrated

Conclusions - size of prize



2C storage resource over 10 MT with significant storage upside over 50 MT (P10)

Status

- The initial modelling to support the ISFm application supports a conservative 10 MT
- Significant storage capacity upside over 50 MT
- Sensitivity testing identified the key parameters, and additional dynamic runs measured the low and high side outcomes
- Only the IRCM was actively injected and pressure managed.

Opportunities identified for investigation

- Pressure management scenarios may increase the upside considerably;
- Use of two wells to create an "interference front" causing the plume to spread out?
- Water withdrawal at base of thick and porous HCSS may extend storage volume & duration of injection

Further work

• Modelling of the additional ISFm development scenarios to maximize storage resource is underway by CO2tech

Contact Details

Pilot Energy Limited Level 1, 85 Elizabeth Street Paddington, NSW 2021

www.pilotenergy.com.au



Tony Strasser

Managing Director

tstrasser@pilotenergy.com.au

Pilot Energy

Nick Watson Head of Renewables & Commercial nwatson@pilotenergy.com.au